Common Data Set 2019-2020 University of Pennsylvania

Table of Contents

Α	General Information	page 3
В	Enrollment and Persistence	5
С	First Time, First Year Admission	8
D	Transfer Admission	14
Ε	Academic Offerings and Policies	16
F	Student Life	17
G	Annual Expenses	18
Н	Financial Aid	20
1	Instructional Faculty and Class Size	25
J	Disciplinary Areas of Degrees Conferred	27
	Common Data Set Definitions	28

Al Address Information

	University of Pennsylvania
Mailing Address:	I College Hall, Room 100
City/State/Zip/Country:	Philadelphia, PA 19104-6228
Main Phone Number:	215-898-5000
Home Page Address	www.upenn.edu
Admissions Phone Number:	215-898-7507
Admissions Office Mailing Address:	l College Hall
City/State/Zip/Country:	Philadelphia, PA 19104
Admissions Fax Number:	215-898-9670
Admissions E-mail Address:	info@admissions.upenn.edu
Online application	www.admissions.upenn.edu


A2 Source of institutional control (Check only one):

Public	
Private (nonprofit)	X
Proprietary	

Classify your undergraduate institution:

Coeducational college	
Men's college	
Women's college	

A4 Academic year calendar:



A5 Degrees offered by your institution:



BI Institutional Enrollment - Men and Women: Provide numbers of students for each of the following categories as of the institution's official fall reporting date or as of October 15, 2019. Note: Report students formerly designated as "first professional" in the graduate cells. Please see: https://nces.ed.gov/ipeds/pdf/Reporting_Study_Abroad%20Students_5.31.17.pdf

	FULL-	TIME	PART-	TIME
Undergraduate	Men	Women	Men	Women
Degree-seeking, first-time freshmen	1,123	1,217	_	_
Other first-year, degree-seeking		·		
All other degree-seeking	3,510	3,924	137	108
Total degree-seeking	4,633	5,141	137	108
All other undergraduates enrolled in credit courses	•			
Total undergraduates	4,633	5,141	137	108
Graduate				
Degree-seeking, first-time	1,392	1,712	40	140
All other degree-seeking	3,800	4,281	315	733
All other graduates enrolled in credit courses				
Total graduate	5,192	5,993	355	873
Total all undergraduates				10,019
Total all graduate				12,413
GRAND TOTAL ALL STUDENTS				22,432

B2 Enrollment by Racial/Ethnic Category. Provide numbers of undergraduate students for each of the following categories as of the institution's official fall reporting date or as of October 15, 2019.

Include international students only in the category "Nonresident aliens." Complete the "Total Undergraduates" column only if you cannot provide data for the first two columns. Report as your institution reports to IPEDS: persons who are Hispanic should be reported only on the Hispanic line, not under any race, and persons who are non-Hispanic multi-racial should be reported only under "Two or more races."

	Degree-Seeking First-Time First Year	Degree-Seeking Undergraduates (include first-time first-year)	Total Undergraduates (both degree- and non-degree- seeking)
Nonresident aliens	312	1,347	1,610
Hispanic/Latino	241	1,014	1,145
Black or African American, non-Hispanic	190	770	958
White, non-Hispanic	813	3,860	4,671
American Indian or Alaska Native, non-Hispanic	3	11	13
Asian, non-Hispanic	551	2,254	2,466
Native Hawaiian or other Pacific Islander, non-Hispanic	-	5	6
Two or more races, non-Hispanic	120	508	579
Race and/or ethnicity unknown	110	250	424
TOTAL	2,340	10,019	11,872

Persistence

B3 Number of degrees awarded from July 1, 2018 to June 30, 2019

Certificate/diploma	
Associate degrees	
Bachelor's degrees	2,931
Postbachelor's certificates	75
Master's degrees	4,185
Post-Master's certificates	30
Doctoral degrees – research/scholarship	540
Doctoral degrees – professional practice	668
Doctoral degrees – other	

Graduation Rates

The items in this section correspond to data elements collected by the IPEDS Web-based Data Collection System's Graduation Rate Survey (GRS). For complete instructions and definitions of data elements, see the IPEDS GRS Forms and Instructions for the 2019-20 Survey

For Bachelor's or Equivalent Programs

In the following section for bachelor's or equivalent programs, please disaggregate the Fall 2013 and Fall 2012 cohorts (formerly CDS B4-B11) into four groups:

- Students who received a Federal Pell Grant*
- · Recipients of a subsidized Stafford Loan who did not receive a Pell Grant
- Students who did not receive either a Pell Grant or a subsidized Stafford Loan
- Total (all students, regardless of Pell Grant or subsidized loan status)

*Students who received both a Federal Pell Grant and a subsidized Stafford Loan should be reported in the "Recipients of a Federal Pell Grant" column.

For each graduation rate grid below, the numbers in the first three columns for Questions A-G should sum to the cohort total in the fourth column (formerly CDS B4-B11)

	Fall 2013 Cohort	Recipients of a Federal Pell Grant	Recipients of a Subsidized Stafford Loan who did not receive a Pell Grant	Students who did not receive either a Pell Grant or a subsidized Stafford Loan	Total (sum of 3 columms to the left)
A	Initial 2013 cohort of first-time, full-time bachelor's (or equivalent) degree-seeking undergraduate students; total all students:	331	159	1,863	2,353
В	Of the initial 2013 cohort, how many did not persist and did not graduate for the following reasons: death, permanent disability, service in the armed forces, foreign aid service of the federal government, or official church missions; total allowable exclusions:	-	I	1	2
С	Final 2013 cohort, after adjusting for allowable exclusions - subtract question B5 from question B4:	331	158	1,862	2,351
D	Of the initial 2013 cohort, how many completed the program in four years or less - by August 31, 2017:	254	140	1,621	2,015
E	Of the initial 2013 cohort, how many completed the program in more than four years but in five years or less - after August 31, 2017 and by August 31, 2018:	46	14	143	203
F	Of the initial 2013 cohort, how many completed the program in more than five years but in six years or less - after August 31, 2018 and by August 31, 2019:	6	1	32	39
G	Total graduating within six years (sum of questions B7, B8, and B9):	306	155	1,796	2,257
н	Six-year graduation rate for 2013 cohort - question B10 divided by question B6:	92.4%	98.1%	96.5%	96.0%

	Fall 2012 Cohort	Recipients of a Federal Pell Grant	Recipients of a Subsidized Stafford Loan who did not receive a Pell Grant	Students who did not receive either a Pell Grant or a subsidized Stafford Loan	Total (sum of 3 columms to the left)
A		360	198	1,839	2,397
В	Of the initial 2012 cohort, how many did not persist and did not graduate for the following reasons: death, permanent disability, service in the armed forces, foreign aid service of the federal government, or official church missions; total allowable exclusions:	-	1	2	3
С	Final 2012 cohort, after adjusting for allowable exclusions - subtract question B5 from question B4:	360	197	1,837	2,394
D	Of the initial 2012 cohort, how many completed the program in four years or less - by August 31, 2016:	274	174	1,592	2,040
E	Of the initial 2012 cohort, how many completed the program in more than four years but in five years or less - after August 31, 2016 and by August 31, 2017:	44	13	146	203
F	Of the initial 2012 cohort, how many completed the program in more than five years but in six years or less - after August 31, 2017 and by August 31, 2018:	12	3	28	43
G	Total graduating within six years (sum of questions B7, B8, and B9):	330	190	1,766	2,286
н	Six-year graduation rate for 2012 cohort - question B10 divided by question B6:	91.7%	96.4%	96.1%	95.5%

Retention Rates

Report for the cohort of Full-Time, Ist-time Bachelors (or equiv) degree-seeking undergraduate students who entered in Fall 2018 (or the preceding summer term). Initial cohort may be adj. for students who departed for the following reasons ONLY: death, permanent disability, service in the armed forces, foreign aid service of the federal government or official church missions.

For the cohort of all full-time bachelor's (or equivalent) degree-seeking undergraduate students who entered your institution as freshmen in Fall 2018 (or the preceding summer term), what percentage was enrolled at your institution as of the date your institution calculates its official enrollment in Fall 2019?

Applications

C1 First-time, first-year, students: Provide the number of degree-seeking, first-time, first-year students who applied, were admitted, and enrolled (full-or part-time) in Fall 2019 Include early decision, early action, and students who began studies during summer in this cohort. Applicants should include only those students who fulfilled the requirements for consideration for admission and who have been notified of one of the following actions: admission, nonadmission, placement on waiting list, or application withdrawn - by applicant or institution. Admitted applicants should include wait-listed students who were subsequently offered admission

Total first-time, first-year (freshman) men who applied	22,459
Total first-time, first-year (freshman) women who applied	22,502
Total first-time, first-year (freshman) men who were admitted	1,625
Total first-time, first-year (freshman) women who were admitted	1,821
Total full-time, first-time, first-year (freshman) men who enrolled	1,150
Total part-time, first-time, first-year (freshman) men who enrolled	
Total full-time, first-time, first-year (freshman) women who enrolled	1,250
Total part-time, first-time, first-year (freshman) women who enrolled	-

C2 Freshman wait-listed students (students who met admission requirements but whose final admission was contingent on space availability)

	Yes	No
Do you have a policy of placing students on a waiting list?	x	

If yes, please answer the questions below for Fall 2019 admissions:

	2,932
Number accepting a place on the waiting list	2,051
Number of wait-listed students admitted	101
Is your waiting list ranked?	No
Is your waiting list ranked? If yes, do you release that information to students?	No

Admission Requirements

C3 High school completion requirement

High school diploma is required and GED is accepted	
High school diploma is required and GED is not accepted	
High school diploma or equivalent is not required	x

C4 Does your institution require or recommend a general college-preparatory program for degree-seeking students?

•			
Require			
Recommend			x
Neither require nor reco	mmend		

C5 Distribution of high school units required and/or recommended. Specify the distribution of academic high school course units required and/or recommended of all or most degree-seeking students using Carnegie units (one unit equals one year of study or its equivalent). If you use a different system for calculating units, please convert.

	Units	Units
	Required	Recommended
Total academic units		20
English		4
Mathematics		4
Science		3
Of these, units that must be lab		3
Foreign language		4
Social studies		2
History		3
Academic electives		
Computer Science		
Visual/Performing Arts		
Other (specify)+		

Basis for Selection

C6 Do you have an open admission policy, under which virtually all secondary school graduates or students with GED equivalency diplomas are admitted without regard to academic record, test scores, or other qualifications? If so, check which applies:

Open admission policy as described above for all students

Open admission policy as described above for most students, but--

selective admission for out-of-state students selective admission to some programs other (explain)

C7 Relative importance of each of the following academic and nonacademic factors in first-time, first-year, degree-seeking (freshman) admission decisions.

Academic	Very Important	Important	Considered	Not Considered
Rigor of secondary school record	x			
Class rank		x		
Academic GPA	x			
Standardized test scores	x			
Application Essay	x			
Recommendation(s)	x			

Nonacademic

Interview		X		
Extracurricular activities		x		
Talent/ability		x		
Character/personal qualities	x			
First generation			x	
Alumni/ae relation			x	
Geographical residence			x	
State residency			x	
Religious affiliation/commitment				x
Racial/ethnic status			x	
Volunteer work			x	
Work experience			x	
Level of applicant's interest			x	

SAT and ACT Policies

C8 Entrance exams

		Yes	No
C8A	Does your institution make use of SAT, ACT, or SAT Subject Test scores in admission		
	decisions for first-time, first-year, degree-seeking applicants?	X	

If yes, place check marks in the appropriate boxes below to reflect your institution's policies for use in admission for Fall 2021.

ADMISSION

	Require	Recommend	Require for Some	Consider if Submitted	Not Used
SAT or ACT	X				
ACT only					
SAT only					
SAT and SAT Subject Tests or ACT					
SAT Subject Tests		x			

C8B If your institution will make use of the ACT in admission decisions for first-time, first-year, degree-seeking applicants for Fall 2021, please indicate which ONE of the following applies: (regardless of whether the writing score will be used in the admissions process):

ACT with writing required
ACT with writing recommended
ACT with or without writing accepted

If your institution will make use of the SAT in admission decisions for first-time, first-year, degree-seeking applicants for Fall 2021, please indicate which ONE of the following applies: (regardless of whether the Essay score will be used in the admissions process):

SAT with Essay component required
SAT with Essay component recommended
SAT without Essay component accepted

C8C Please indicate how your institution will use the SAT or ACT writing component; check all that apply:

	SAT essay	ACT essay
For admission	x	X
For placement		
For advising		
In place of an application essay		
As a validity check on the application essay	x	x
No college policy as of now		
Not using essay component		

C8D In addition, does your institution use applicants' test scores for academic advising?

res must be received for fall-1	erm admission	12/1

C8E Latest date by which SAT or ACT scores must be received for fall-term admission 12/1
Latest date by which SAT Subject Test scores must be received for fall-term admission 12/1

Yes

C8F If necessary, use this space to clarify your test policies (e.g., if tests are recommended for some students, or if tests are not required of some students):

See policy online: www.admissions.upenn.edu/apply/whatpennlooksfor/testing

C8G Please indicate which tests your institution uses for placement (e.g., state tests):

SAT	
ACT	
SAT Subject Tests	x
AP	x
CLEP	
Institutional Exam	x
State Exam (specify):	

Freshman Profile

Provide percentages for ALL enrolled, degree-seeking, full-time and part-time, first-time, first-year (freshman) students enrolled in Fall 2019 including students who began studies during summer, international students/nonresident aliens, and students admitted under special arrangements.

C9 Percent and number of first-time, first-year (freshman) students enrolled in Fall 2019 who submitted national standardized (SAT/ACT) test scores

Include information for ALL enrolled, degree-seeking, first-time, first-year (freshman) students who submitted test scores. Do not include partial test scores (e.g., mathematics scores but not critical reading for a category of students) or combine other standardized test results (such as TOEFL) in this item. Do not convert SAT scores to ACT scores and vice versa. If a student submitted multiple sets of scores for a single test, report this information according to how you use the data. For example: If you consider the highest scores from either submission, use the highest combination of scores (e.g., verbal from one submission, math from the other). If you average the scores, use the average to report the scores.

Percent submitting SAT scores	62%	Number submitting SAT scores	1,499
Percent submitting ACT scores	38%	Number submitting ACT scores	901

For each assessment listed below, report the score that represents the 25th percentile (the score that 25 percent of the freshman population scored at or below) and the 75th percentile score (the score that 25 percent scored at or above).

	25th Percentile	75th Percentile
SAT Evidence-Based Reading + Writing	700	760
SAT Math	750	800
ACT Composite	33	35
ACT Math	31	35
ACT English	34	36
ACT Writing		

Percent of first-time, first-year (freshman) students with scores in each range:

	SAT Evidence-Based	SAT Math
SAT Composite	Reading and Writing	

700-800		80%	91%
600-699		19%	8%
500-599		1%	1%
400-499			
300-399			
200-299			
Totals should = 100%	100%	100%	100%

	ACT Composite	ACT English	ACT Math
30-36	94%	94%	82%
24-29	6%	6%	18%
18-23	0%	0%	0%
12-17			
6-11			
Below 6			
Totals should = 100%	100%	100%	100%

Percent of all degree-seeking, first-time, first-year (freshman) students who had high school class rank within each of the following ranges (report information for those students from whom you collected high school rank information).

Percent in top tenth of high school graduating class	94%	
Percent in top quarter of high school graduating class	98%	
Percent in top half of high school graduating class	100%	Top half +
Percent in bottom half of high school graduating class		bottom half = 100%
Percent in bottom quarter of high school graduating class		
Percent of total first-time, first-year (freshmen) students who submitted high school class rank:		28%

Percentage of all enrolled, degree-seeking, first-time, first-year (freshman) students who had high school grade-point averages within each of the following ranges (using 4.0 scale). Report information only for those students from whom you collected high school GPA.

Percent who had GPA of 4.0	
Percent who had GPA between 3.75 and 3.99	
Percent who had GPA between 3.50 and 3.74	
Percent who had GPA between 3.25 and 3.49	
Percent who had GPA between 3.00 and 3.24	
Percent who had GPA between 2.50 and 2.99	
Percent who had GPA between 2.0 and 2.49	
Percent who had GPA between 1.0 and 1.99	
Percent who had GPA below 1.0	
Totals should = 100%	0%

Average high school GPA of all degree-seeking, first-time, first-year (freshman) students who submitted GPA:

Percent of total first-time, first-year (freshman) students who submitted high school GPA:

96%

Admission Policies

C13 Application Fee

	Yes	No
Does your institution have an application	×	
fee?		
Amount of application fee:	\$75	
	Yes	No
Can it be waived for applicants with	_	
financial need?	X	

If you have an application fee and an on-line application option, please indicate policy for

Same fee:	x
Free:	
Reduced:	

		Yes	No
ľ	Can on-line application fee be waived for	~	
ı	applicants with financial need?	^	

C14 Application closing date

	Yes	No
Does your institution have an application	×	
closing date?		
Application closing date (fall):	1/5	
Priority date:		

C15

Yes

No

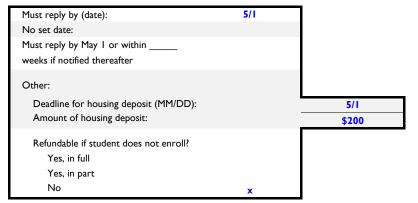
Are first-time, first-year students accepted for terms other than the fall?

x

Notification to applicants of admission decision sent (fill in one only)

On a rolling basis beginning (date):	4/1
By (date):	
Other:	

C17 Reply policy for admitted applicants (fill in one only)



C18 Deferred admission

_			Yes	No
	Does your institution allow students to postpone enrollment after admissi	on?	x	
	If yes, maximum period of postponement:	l year		

C19 Early admission of high school students

	Yes	No
Does your institution allow high school students to enroll as full-time, first-time, first-year		
(freshman) students one year or more before high school graduation?	X	

C20 Common Application: Question removed from CDS, (Initiated during 2006-2007 cycle)

Early Decision and Early Action Plans

C21 Early Decision

	Yes	No
Does your institution offer an early decision plan (an admission plan that permits students		
to apply and be notified of an admission decision well in advance of the regular notification		
date and that asks students to commit to attending if accepted) for first-time, first-year	X	
(freshman) applicants for fall enrollment?		
If "yes," please complete the following:		

First or only early decision plan closing date	11/1
First or only early decision plan notification date	12/15
Other early decision plan closing date	
Other early decision plan notification date	

For the Fall 2019 entering class:

For the Fall 2019 entering class:		
Number of early decision applications received by your institution	7,109	
Number of applicants admitted under early decision plan	1,280	
Please provide significant details about your early decision plan:		
Penn meets 100% of demonstrated need for all students admitted to Penn	under the binding Early Decision Progr	am.
All demonstrated need will be met with grants, rather than loans, every ye	ear.	

C22 Early action

	Yes	No
Do you have a nonbinding early action plan whereby students are notified of an admission		
decision well in advance of the regular notification date but do not have to commit to		x
attending your college?		

If "yes," please complete the following:

Early action closing date
Early action notification date

Is your early action plan a "restrictive" plan under which you limit students from applying to other early plans?

Yes	No

Fall Applicants

DI		Yes	No
	Does your institution enroll transfer students? (If no, please skip to Section	x	
	If yes, may transfer students earn advanced standing credit by transferring	•	
	credits earned from course work completed at other colleges/universities?	^	

Provide the number of students who applied, were admitted, and enrolled as degree-seeking transfer students in Fall 2019.

	Annlianne	Admitted	Enrolled
	Applicants	Applicants	Applicants
Men	1,703	74	46
Women	1,249	100	68
Total	2,952	174	114

Application for Admission

D3 Indicate terms for which transfers may enroll:

mercate terms for miner transfers may em om	
Fall	X
Winter	
Spring	
Summer	

D4 Yes No

Must a transfer applicant have a minimum number of credits completed or else must apply as an entering freshman?

If yes, what is the minimum number of credits and the unit of measure?

8 course units (24 credit hours)

D5 Indicate all items required of transfer students to apply for admission:

	Required of All	Recommended of All	Recommended of Some	Required of Some	Not Required
High school transcript	x				
College transcript(s)	x				
Essay or personal statement	x				
Interview					x
Standardized test scores	x				
Statement of good standing from prior institution(s)	x				

D6 If a minimum high school grade point average is required of transfer applicants, specify (on a 4.0 scale):

D7 If a minimum college grade point average is required of transfer applicants, specify (on a 4.0 scale):

D8 List any other application requirements specific to transfer applicants:

www.admissions.upenn.edu/apply/transfer-admission/requirements-and-process

D9 List application priority, closing, notification, and candidate reply dates for transfer students. If applications are reviewed on a continuous or rolling basis, place a check mark in the "Rolling admission" column.

	Priority Date	Closing Date	Notification Date	Reply Date	Rolling Admission
Fall		3/15	5/15	6/15	
Winter					
Spring					
Summer					

D10 Yes No


Does an open admission policy, if reported, apply to transfer students? x

DIII Describe additional requirements for transfer admission, if applicable:


www.admissions.upenn.edu/apply/transfer-admission/requirements-and-process

012	Report the lowest grade earned for any course that may be transferred for credit:	С	
D13 _		Number	Unit Type
	Maximum number of credits or courses that may be transferred from a two- year institution:	16	course units
014		Number	Unit Type
	Maximum number of credits or courses that may be transferred from a four- year institution:	16	course units
15	Minimum number of credits that transfers must complete at your institution to earn an associate degree:		
16	Minimum number of credits that transfers must complete at your institution to earn a bachelor's degree:	64	

E1 Special study options: Identify those programs available at your institution. Refer to the glossary for definitions.



- E2 This question has been removed from the Common Data Set.
- E3 Areas in which all or most students are required to complete some course work prior to graduation:



FI Percentages of first-time, first-year (freshman) degree-seeking students and degree-seeking undergraduates enrolled in Fall 2019 who fit the following categories:

	First-time, first-year (freshman) students	Undergraduates
Percent who are from out of state (exclude	80%	81%
international/nonresident aliens from the numerator and	00%	01%
Percent of men who join fraternities	0%	30%
Percent of women who join sororities	0%	28%
Percent who live in college-owned, -operated, or -affiliated housing	100%	55%
Percent who live off campus or commute	0%	45%
Percent of students age 25 and older	0%	0%
Average age of full-time students	19	20
Average age of all students (full- and part-time)	19	20

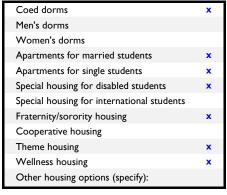
F2 Activities offered Identify those programs available at your institution.



F3 ROTC (program offered in cooperation with Reserve Officers' Training Corps)

	On Campus	At Cooperating Institution	Name of Cooperating Institution
Army ROTC is offered:		X	Drexel University
Naval ROTC is offered:	x		
Air Force ROTC is offered:		x	St. Joseph's University

F4 Housing: Check all types of college-owned, -operated, or -affiliated housing available for undergraduates at your institution.



and fees reported in G1?

G0	Please provide the URL of your institution's net price of	alculator:	ŀ	nttps://npc.colleg	eboard.or	g/app/upenn
	Provide 2020-21 academic year costs of attendar	nce for the fo	ollowing cate	egories that are	applicable	to your institution.
	Check here if your institution's 2020-21 academic year	costs of attend	dance are not	available at this tir	ne and prov	ride an approximate date (i.e.,
	month/day) when your institution's final 2020-21 acade	mic year costs	of attendance	e will be available:		
GI	Undergraduate full-time tuition, required fees, r a full-time undergraduate student for the FULL (30 semester or 45 quarter hours for institutions that academic year refers to the period of time generally ex three quarters, or the period covered by a four-one-form	2020-21 acad derive annual to tending from S	lemic year uition by mult eptember to	iplying credit hour June; usually equat	cost by nui	mber of credits). A full emesters, two trimesters,
	maximum meal plan. Required fees include only charges	s that all full-tir	me students m	nust pay that are no	ot included	in tuition (e.g., registration,
	health, or activity fees.) Do not include optional fees (e	.g., parking, lab	oratory use).			
GΙ		First-Yea	ır	Undergradu	ates	
	PRIVATE INSTITUTIONS	\$	53,166	\$	53,166	
	Tuition:	*	33,100	Ψ	33,100	
	PUBLIC INSTITUTIONS					
	Tuition (In-district):					
	PUBLIC INSTITUTIONS					
	In-state (out-of-district):					
	PUBLIC INSTITUTIONS					
	Out-of-state: NONRESIDENT ALIENS					
	Tuition:					
	REQUIRED FEES:	\$	6,876	\$	6,876	
		•	-,	*	-,	
				\$	-	
	ROOM ONLY:			_		
	(on-campus)	\$	11,014	\$	11,014	
	BOARD ONLY:	•	F 770	•	F 770	
	(on-campus meal plan)	\$	5,770	\$	5,770	
						I
	Comprehensive tuition and room and board fee (if y provide separate tuition and room and board fees):	our college car	nnot			
	provide separate tuition and room and board lees).					
	Other:					
				N4: :		
G2	Number of credits per term a student can take for t	he stated full-ti	ime tuition	Minimun	n	Maximum
G3				Yes		No
	Do tuition and fees vary by year of study (e.g., sopho	omore, junior,	senior)?			X
G4				Yes		No
	Do tuition and fees vary by undergraduate instruction	nal program?				x
				%		
	If yes, what percentage of full-time undergraduates p	ay more than t	the tuition			

G5 Provide the estimated expenses for a typical full-time undergraduate student:

	Residents	Commuters	Commuters
	Residents	(living at home)	(not living at home)
Books and supplies	\$ I,358	\$ 1,358	\$ 1,358
Room only			\$ 9,632
Board only		\$ 1, 948	\$ 4,870
Room and board total (if your college cannot			
provide separate room and board figures for			
commuters not living at home):			
Transportation	\$ 922	\$ 1,566	\$ 9 84
Other expenses	\$ 2,004	\$ 2,004	\$ 2,004

G6 Undergraduate per-credit-hour charges (tuition only)

PRIVATE INSTITUTIONS:
PUBLIC INSTITUTIONS
In-district:
PUBLIC INSTITUTIONS
In-state (out-of-district):
PUBLIC INSTITUTIONS
Out-of-state:
NONRESIDENT ALIENS:

Athletic Awards

Aid Awarded to Enrolled Undergraduates

Enter total dollar amounts awarded to enrolled full-time and less than full-time degree-seeking undergraduates (using the same cohort reported in CDS Question B1, "total degree-seeking" undergraduates) in the following categories.

(Note: If the data being reported are final figures for the 2018-19 academic year (see the next item below), use the 2018-19 academic year's CDS Question B1 cohort.)

Include aid awarded to international students (i.e., those not qualifying for federal aid). Aid that is non-need-based but that was used to meet need should be reported in the need-based aid column. (For a suggested order of precedence in assigning categories of aid to cover need, see the entry for "non-need-based scholarship or grant aid" on the last page of the definitions section.)

HI		2019-20	2018-19
		Estimated	Final
	Indicate the academic year for which data are reported for items H1, H2, H2A, and H6 below:		x

H3 Which needs-analysis methodology does your institution use in awarding institutional aid (formerly H3)?

Federal methodology (FM)
Institutional methodology (IM)
Both FM and IM x

	N	eed-based \$	Non-	need-based \$
	(Incl	lude non-need-	(Excl	ude non-need-
	bas	ed aid used to	based aid used to	
	r	meet need.)	m	eet need.)
Scholarships/Grants				
Federal	\$	9,077,933	\$	163,818
State (i.e., all states, not only the state in which your institution is located)	\$	1,461,445	\$	10,805
Institutional: Endowed scholarships, annual gifts and tuition funded grants, awarded by the college, excluding athletic aid and tuition waivers (which are reported below).	\$	211,563,941	\$	-
Scholarships/grants from external sources (e.g., Kiwanis, National Merit) not awarded by the college	\$	4,819,776	\$	3,032,768
Total Scholarships/Grants	\$	226,923,094	\$	3,207,391
Student loans from all sources (excluding parent loans)	\$	1,373,381	\$	14,083,269
Federal Work-Study	\$	9,898,185		
State and other (e.g., institutional) work-study/employment (Note: Excludes Federal Work-Study captured	\$	4,311,039	\$	
above.)	Ф	4,311,037	Ą	•
Total Self-Help	\$	15,582,605	\$	14,083,269
Other				
Parent Loans	\$	-	\$	10,178,727
Tuition Waivers (reporting is optional. Report tuition waivers in this row if you choose to report them. Do	\$	2,705,530	\$	8,249,583
not report tuition waivers elsewhere).	•	_,,,,,,	•	3,2 . 2,5 00

Common	Data	Set	20	19-20
--------	------	-----	----	-------

H2 Number of Enrolled Students Awarded Aid: List the number of degree-seeking full-time and less-than-full-time undergraduates who applied for and were awarded financial aid from any source. Aid that is non-need-based but that was used to meet need should be counted as need-based aid.

Numbers should reflect the cohort awarded the dollars reported in H1. Note: In the chart below, students may be counted in more than one row, and full-time freshmen should also be counted as full-time undergraduates.

		First-time Full-time Freshmen	Und	Full-time dergraduate acl. Fresh.)	Less Than Full-time Undergraduate
a)	Number of degree-seeking undergraduate students (CDS Item B1 if reporting on Fall 2019 cohort)	2,457		9,931	
b)	Number of students in line ${\bf a}$ who applied for need-based financial aid	1,400		4,963	
c)	Number of students in line ${\bf b}$ who were determined to have financial need	1,126		4,542	
d)	Number of students in line ${\bf c}$ who were awarded any financial aid	1,126		4,542	
e)	Number of students in line ${\bf d}$ who were awarded any need-based scholarship or grant aid	1,114		4,500	
f)	Number of students in line d who were awarded any need-based self-help aid	1,126		4,542	
g)	Number of students in line \boldsymbol{d} who were awarded any non-need-based scholarship or grant aid			-	
h)	Number of students in line d whose need was fully met (<u>exclude PLUS loans,</u> <u>unsubsidized loans, and private alternative loans</u>)	1,126		4,542	
i)	On average, the percentage of need that was met of students who were awarded any need-based aid. Exclude any aid that was awarded in excess of need as well as any resources that were awarded to replace EFC (PLUS loans, unsubsidized loans, and private alternative loans)	100.0%		100.0%	
j)	The average financial aid package of those in line d . Exclude any resources that were awarded to replace EFC (<u>PLUS loans</u> , <u>unsubsidized loans</u> , <u>and private alternative loans</u>)	\$ 55,680	\$	54,314	
k)	Average need-based scholarship and grant award of those in line e	\$ 53,107	\$	51,403	
I)	Average need-based self-help award (<u>excluding PLUS loans, unsubsidized loans, and private alternative loans</u>) of those in line f	\$ 3,479	\$	4,279	
m)	Average need-based loan (excluding PLUS loans, unsubsidized loans, and private alternative loans) of those in line f who were awarded a need-based loan	\$ 2,504	\$	4,152	

H2A Number of Enrolled Students Awarded Non-need-based Scholarships and Grants: List the number of degree-seeking full-time and less-than-full-time undergraduates who had no financial need and who were awarded institutional non-need-based scholarship or grant aid. Numbers should reflect the cohort awarded the dollars reported in H1. Note: In the chart below, students may be counted in more than one row, and full-time freshmen should also be counted as full-time undergraduates.

		First-time Full-time Freshmen	Full-time Undergrad (Incl. Fresh.)	Less Than Full-time Undergrad
n)	Number of students in line a who had no financial need and who were awarded institutional non-need-based scholarship or grant aid (exclude those who were awarded athletic awards and tuition benefits)			
0)	Average dollar amount of institutional non-need-based scholarship and grant aid awarded to students in line ${\bf n}$			
p)	Number of students in line a who were awarded an institutional non-need-based athletic scholarship or grant			
q)	Average dollar amount of institutional non-need-based athletic scholarships and grants awarded to students in line ${\bf p}$			

H3 Incorporated into H1 above.

Note: These are the graduates and loan types to include and exclude in order to fill out CDS H4 and H5

Include:

- * 2019 undergraduate class who graduated between July 1, 2018 and June 30, 2019 who started at this institution as first- time students and received a bachelor's degree between July 1, 2018 and June 30, 2019.
- * only loans made to students who borrowed while enrolled at your institution.
- * co-signed loans.

Exclude:

- * those who transferred in.
- * money borrowed at other institutions.
- * parent loans

Sou

* students who did not graduate or who graduated with another degree or certificate (but no bachelor's degree)

H4	Provide the number of students in the 2019 undergraduate class who started at your institution as first-time students and received a	2 402
	bachelor's degree between July 1, 2018 and June 30, 2019. Exclude students who transferred into your institution	2,603

Number and percent of students in class (defined in H4 above) borrowing from federal, non-federal, and any loan sources, and the average (or mean) amount borrowed. NOTE: The "Average per-undergraduate-borrower cumulative principal borrowed," is designed to provide better information about student borrowing from federal and nonfederal (institutional, state, commercial) sources. The numbers, percentages, and averages for each row should be based only on the loan source specified for the particular row. For example, the federal loans average (row b) should only be the cumulative average of federal loans and the private loans average (row e) should only be the cumulative average of private loans.

Number in the class (defined in H4 above) who borrowed from the types of loans specified in the first urce/Type of Loans column	Percent of the class (defined above) who borrowed from the types of loans specified in the first	Average per- undergraduate- borrower cumulative principal borrowed from the types of loans specified in the first column (nearest \$1)
---	--	---

a)	Any Ioan program: Federal Perkins, Federal Stafford Subsidized and Unsubsidized,			
	institutional, state, private loans that your institution is aware of, etc. Include both	569	22%	\$ 23,009
	Federal Direct Student Loans and Federal Family Education Loans.			
b)	Federal loan programs: Federal Perkins, Federal Stafford Subsidized and			
	Unsubsidized. Include both Federal Direct Student Loans and Federal Family	517	20%	\$ 16,964
	Education Loans.			
c)	Institutional loan programs.	57	2%	\$ 4,338
d)	State loan programs.			
e)	Private alternative loans made by a bank or lender.	118	5%	\$ 34,530

Aid to Undergraduate Degree-seeking Nonresident Aliens (Note: Report numbers and dollar amounts for the same academic year checked in item H1.)

H6	Indicate your institution's policy regarding	g institutional scholarship and gran	t aid for undergraduate degree-seeking nonresident aliens:
----	--	--------------------------------------	--

Institutional need-based scholarship or grant aid is available	x
Institutional non-need-based scholarship or grant aid is available	
Institutional scholarship or grant aid is not available	

If institutional financial aid is available for undergraduate degree-seeking nonresident aliens, provide the number of undergraduate degree-seeking nonresident aliens who were awarded need-based or non-need-based aid:	366
Average dollar amount of institutional financial aid awarded to undergraduate degree-seeking nonresident aliens:	\$ 57,236
Total dollar amount of institutional financial aid awarded to undergraduate degree-seeking nonresident aliens:	\$ 20,948,228

H7 Check off all financial aid forms nonresident alien first-year financial aid applicants must submit:

Institution's own financial aid form	x
CSS/Financial Aid PROFILE	x
International Student's Financial Aid Application	x
International Student's Certification of Finances	x
Other (specify):	

Process for First-Year/Freshman Students

H8 Check off all financial aid forms domestic first-year (freshman) financial aid applicants must submit:

FAFSA	x
Institution's own financial aid form	x
CSS/Financial Aid PROFILE	x
State aid form	
Noncustodial PROFILE	x
Business/Farm Supplement	x
Other (specify):	x
Parents' and student's most recently completed income tax returns	

H9 Indicate filing dates for first-year (freshman) students:

Priority date for filing required financial aid forms:	2/15
Deadline for filing required financial aid forms:	
No deadline for filing required forms (applications processed on a rolling basis):	

HIO Indicate notification dates for first-year (freshman) students (answer a or b):

a) Students notified on or about (date):		4/1
	Yes	No
b) Students notified on a rolling basis:		
If yes, starting date:		

HII Indicate reply dates:

Students must repl	y by (date):	5/1
or within	weeks of notification.	

Types of Aid Available

Please check off all types of aid available to undergraduates at your institution:

HI2 Loans

FEDERAL DIRECT STUDENT LOAN PROGRAM (DIRECT LOAN)

Direct Subsidized Stafford Loans		x
Direct Unsubsidized Stafford Loans		x
Direct PLUS Loans		x

Federal Perkins Loans	x
Federal Nursing Loans	x
State Loans	
College/university loans from institutional funds	x
Other (specify):	

H13 Scholarships and Grants

NEED-BASED:

Federal Pell	X
SEOG	x
State scholarships/grants	x
Private scholarships	x
College/university scholarship or grant aid from institutional funds	x
United Negro College Fund	
Federal Nursing Scholarship	
Other (specify):	

H14 Check off criteria used in awarding institutional aid. Check all that apply.

	Non-Need Based	Need-Based
Academics		
Alumni affiliation		
Art		
Athletics		
Job skills		
ROTC		
Leadership		
Minority status		
Music/drama		
Religious affiliation		
State/district residency		

If your institution has recently implemented any major financial aid policy, program, or initiative to make your institution more

H15 affordable to incoming students such as replacing loans with grants, or waiving costs for families below a certain income level please provide details below:

II Please report the number of instructional faculty members in each category for Fall 2019. Include faculty who are on your institution's payroll on the census date your institution uses for IPEDS/AAUP.

The following definition of full-time instructional faculty is used by the American Association of University Professors (AAUP) in its annual Faculty Compensation Survey (the part time definitions are not used by AAUP). Instructional Faculty is defined as those members of the instructional-research staff whose major regular assignment is instruction, including those with released time for research. Use the chart below to determine inclusions and exclusions:

	Full-time	Part-time Include only if
(a) incomparisonal familiar in a madinisal and dissipal anadising familiar who are not said (a a share who denote		they teach one
(a) instructional faculty in preclinical and clinical medicine, faculty who are not paid (e.g., those who donate their services or are in the military), or research-only faculty, post-doctoral fellows, or pre-doctoral fellows	Exclude	or more non-
their services of are in the military), or research only faculty, post-doctoral fellows, or pre-doctoral fellows		clinical credit
		courses
		Include if they
(b) administrative officers with titles such as dean of students, librarian, registrar, coach, and the like, even		teach one or
though they may devote part of their time to classroom instruction and may have faculty status	Exclude	more non-
		clinical credit
		courses
 (c) other administrators/staff who teach one or more non-clinical credit courses even though they do not have faculty status 	Exclude	Include
(d) undergraduate or graduate students who assist in the instruction of courses, but have titles such as	Exclude	Exclude
teaching assistant, teaching fellow, and the like		
(e) faculty on sabbatical or leave with pay	Include	Exclude
(f) faculty on leave without pay	Exclude	Exclude
(g) replacement faculty for faculty on sabbatical leave or leave with pay	Exclude	Include

Full-time instructional faculty: faculty employed on a full-time basis for instruction (including those with released time for research)

Part-time instructional faculty: Adjuncts and other instructors being paid solely for part-time classroom instruction. Also includes full-time faculty teaching less than two semesters, three quarters, two trimesters, or two four-month sessions. Employees who are not considered full-time instructional faculty but who teach one or more non-clinical credit courses may be counted as part-time faculty.

Minority faculty: includes faculty who designate themselves as Black, non-Hispanic; American Indian or Alaska Native; Asian, Native Hawaiian or other Pacific Islander, or Hispanic.

Doctorate: includes such degrees as Doctor of Philosophy, Doctor of Education, Doctor of Juridical Science, and Doctor of Public Health in any field such as arts, sciences, education, engineering, business, and public administration. Also includes terminal degrees formerly designated as "first professional," including dentistry (DDS or DMD), medicine (MD), optometry (OD), osteopathic medicine (DO), pharmacy (DPharm or BPharm), podiatric medicine (DPM), veterinary medicine (DVM), chiropractic (DC or DCM), or law (JD).

Terminal degree: the highest degree in a field: example, M. Arch (architecture) and MFA (master of fine arts).

II	Full-Time	Part-Time	Total
a) Total number of instructional faculty	1,593	367	1,960
b) Total number who are members of minority groups	370	70	440
c) Total number who are women	663	173	836
d) Total number who are men	930	194	1,124
e) Total number who are nonresident aliens (international)	70	12	82
f) Total number with doctorate, or other terminal degree	1,593	367	1,960
g) Total number whose highest degree is a master's but not a terminal master's			
h) Total number whose highest degree is a bachelor's			
Total number whose highest degree is unknown or other (Note: Items f , g , h , and i must sum up to item a .)			
Total number in stand-alone graduate/ professional programs in which faculty teach virtually onl j) graduate-level students	ly		

12 Student to Faculty Ratio

ī

Report the Fall 2019 ratio of full-time equivalent students (full-time plus 1/3 part time) to full-time equivalent instructional faculty (full time plus 1/3 part time).

In the ratio calculations, exclude both faculty and students in stand-alone graduate or professional programs such as medicine, law, veterinary, dentistry, social work, business, or public health in which faculty teach virtually only graduate-level students. Do not count undergraduate or graduate student teaching assistants as faculty.

12	Fall 2019 Student to Faculty ratio	6 to I	(based on	9,856	students
_			and	1,715	faculty).

13 Undergraduate Class Size

In the table below, please use the following definitions to report information about the size of classes and class sections offered in the Fall 2019 term.

Class Sections: A class section is an organized course offered for credit, identified by discipline and number, meeting at a stated time or times in a classroom or similar setting, and not a subsection such as a laboratory or discussion session. Undergraduate class sections are defined as any sections in which at least one degree-seeking undergraduate student is enrolled for credit. Exclude distance learning classes and noncredit classes and individual instruction such as dissertation or thesis research, music instruction, or one-to-one readings. Exclude students in independent study, cooperative programs, internships, foreign language taped tutor sessions, practicums, and all students in one-on-one classes. Each class section should be counted only once and should not be duplicated because of course catalog cross-listings.

Class Subsections: A class subsection includes any subsection of a course, such as laboratory, recitation, and discussion subsections that are supplementary in nature and are scheduled to meet separately from the lecture portion of the course. Undergraduate subsections are defined as any subsections of courses in which degree-seeking undergraduate students enrolled for credit. As above, exclude noncredit classes and individual instruction such as dissertation or thesis research, music instruction, or one-to-one readings. Each class subsection should be counted only once and should not be duplicated because of cross-listings.

Using the above definitions, please report for each of the following class-size intervals the number of class sections and class subsections offered in Fall 2019.)

For example, a lecture class with 800 students who met at another time in 40 separate labs with 20 students should be counted once in the "100+" column in the class section column and 40 times under the "20-29" column of the class subsections table.

Number of Class Sections with Undergraduates Enrolled

Undergraduate Class Size (provide numbers)

CLASS	2-9	10-19	20-29	30-39	40-49	50-99	100+	Total
SECTIONS	671	1,000	315	103	63	147	55	2,354
CLASS SUB-	2-9	10-19	20-29	30-39	40-49	50-99	100+	Total
SECTIONS								0

J. DEGREES CONFERRED

JI Degrees conferred between July 1, 2018 and June 30, 2019

For each of the following discipline areas, provide the percentage of diplomas/certificates, associate, and bachelor's degrees awarded. To determine the percentage, use majors, not headcount (e.g., students with one degree but a double major will be represented twice). Calculate the percentage from your institution's IPEDS Completions by using the sum of 1st and 2nd majors for each CIP code as the numerator and the sum of the Grand Total by 1st Majors and the Grand Total by 2nd major as the denominator. If you prefer, you can compute the percentages using 1st majors only.

Category	Diploma/ Certificates	Associate	Bachelor's	CIP 2010 Categories to Include
Agriculture				I
Natural resources and conservation				3
Architecture				4
Area, ethnic, and gender studies				5
Communication/journalism			3%	9
Communication technologies				10
Computer and information sciences			6%	11
Personal and culinary services				12
Education				13
Engineering			10%	14
Engineering technologies				15
Foreign languages, literatures, and linguistics			2%	16
Family and consumer sciences				19
Law/legal studies				22
English			2%	23
				24
Library science				25
Biological/life sciences			10%	26
Mathematics and statistics			3%	27
Military science and military technologies				28 & 29
Interdisciplinary studies			4%	30
Parks and recreation				31
Philosophy and religious studies			6%	38
Theology and religious vocations				39
Physical sciences			2%	40
Science technologies				41
Psychology			3%	42
Homeland Security, law enforcement, firefighting, and protective services				43
Public administration and social services				44
Social sciences			14%	45
Construction trades				46
Mechanic and repair technologies				47
Precision production				48
Transportation and materials moving				49
Visual and performing arts			2%	50
Health professions and related programs			10%	51
Business/marketing			21%	52
History			2%	54
Other				
TOTAL (should = 100%)	0%	0%	100%	

All definitions related to the financial aid section appear at the end of the Definitions document.

Items preceded by an asterisk (*) represent definitions agreed to among publishers which do not appear on the CDS document but may be present on individual publishers' surveys.

* Academic advisement: Plan under which each student is assigned to a faculty member or a trained adviser, who, through regular meetings, helps the student plan and implement immediate and long-term academic and vocational goals.

Accelerated program: Completion of a college program of study in fewer than the usual number of years, most often by attending summer sessions and carrying extra courses during the regular academic term.

Admitted student: Applicant who is offered admission to a degree-granting program at your institution.

* Adult student services: Admission assistance, support, orientation, and other services expressly for adults who have started college for the first time, or who are re-entering after a lapse of a few years.

American Indian or Alaska Native: A person having origins in any of the original peoples of North and South America (including Central America) and maintaining tribal affiliation or community attachment.

Applicant (first-time, first year): An individual who has fulfilled the institution's requirements to be considered for admission (including payment or waiving of the application fee, if any) and who has been notified of one of the following actions: admission, nonadmission, placement on waiting list, or application withdrawn (by applicant or institution).

Application fee: That amount of money that an institution charges for processing a student's application for acceptance. This amount is *not* creditable toward tuition and required fees, nor is it refundable if the student is not admitted to the institution.

Asian: A person having origins in any of the original peoples of the Far East, Southeast Asia, or the Indian subcontinent, including, for example, Cambodia, China, India, Japan, Korea, Malaysia, Pakistan, the Philippine Islands, Thailand, and Vietnam.

Associate degree: An award that normally requires at least two but less than four years of full-time equivalent college work.

Bachelor's degree: An award (baccalaureate or equivalent degree, as determined by the Secretary of the U.S. Department of Education) that normally requires at least four years but not more than five years of full-time equivalent college-level work. This includes ALL bachelor's degrees conferred in a five-year cooperative (work-study plan) program. (A cooperative plan provides for alternate class attendance and employment in business, industry, or government; thus, it allows students to combine actual work experience with their college studies.) Also, it includes bachelor's degrees in which the normal four years of work are completed in three years.

Black or African American: A person having origins in any of the black racial groups of Africa.

Board (charges): Assume average cost for 19 meals per week or the maximum meal plan.

Books and supplies (costs): Average cost of books and supplies. Do not include unusual costs for special groups of students (e.g., engineering or art majors), unless they constitute the majority of students at your institution.

Calendar system: The method by which an institution structures most of its courses for the academic year.

Campus Ministry: Religious student organizations (denominational or nondenominational) devoted to fostering religious life on college campuses. May also refer to Campus Crusade for Christ, an interdenominational Christian organization.

* Career and placement services: A range of services, including (often) the following: coordination of visits of employers to campus; aptitude and vocational testing; interest inventories, personal counseling; help in resume writing, interviewing, launching the job search; listings for those students desiring employment and those seeking permanent positions; establishment of a permanent reference folder; career resource materials.

Carnegie units: One year of study or the equivalent in a secondary school subject.

Certificate: See Postsecondary award, certificate, or diploma.

Class rank: The relative numerical position of a student in his or her graduating class, calculated by the high school on the basis of grade-point average, whether weighted or unweighted.

College-preparatory program: Courses in academic subjects (English, history and social studies, foreign languages, mathematics, science, and the arts) that stress preparation for college or university study.

Common Application: The standard application form distributed by the National Association of Secondary School Principals for a large number of private colleges who are members of the Common Application Group.

* Community service program: Referral center for students wishing to perform volunteer work in the community or participate in volunteer activities coordinated by academic depart@emoson Data Set 2019-20

All definitions related to the financial aid section appear at the end of the Definitions document.

Commuter: A student who lives off campus in housing that is not owned by, operated by, or affiliated with the college. This category includes students who commute from home and students who have moved to the area to attend college.

Clock hour: A unit of measure that represents an hour of scheduled instruction given to students. Also referred to as credit hour.

Continuous basis (for program enrollment): A calendar system classification that is used by institutions that enroll students at any time during the academic year. For example, a cosmetology school or a word processing school might allow students to enroll and begin studies at various times, with no requirement that classes begin on a certain date.

Cooperative education program: A program that provides for alternate class attendance and employment in business, industry, or government.

Cooperative housing: College-owned, -operated, or -affiliated housing in which students share room and board expenses and participate in household chores to reduce living expenses.

* Counseling service: Activities designed to assist students in making plans and decisions related to their education, career, or personal development.

Credit: Recognition of attendance or performance in an instructional activity (course or program) that can be applied by a recipient toward the requirements for a degree, diploma, certificate, or other recognized postsecondary credential.

Credit course: A course that, if successfully completed, can be applied toward the number of courses required for achieving a degree, diploma, certificate, or other recognized postsecondary credential.

Credit hour: A unit of measure representing an hour (50 minutes) of instruction over a 15-week period in a semester or trimester system or a 10-week period in a quarter system. It is applied toward the total number of hours needed for completing the requirements of a degree, diploma, certificate, or other recognized postsecondary credential.

Cross-registration: A system whereby students enrolled at one institution may take courses at another institution without having to apply to the second institution.

Deferred admission: The practice of permitting admitted students to postpone enrollment, usually for a period of one academic term or one year.

Degree: An award conferred by a college, university, or other postsecondary education institution as official recognition for the successful completion of a program of studies.

Degree-seeking students: Students enrolled in courses for credit who are recognized by the institution as seeking a degree or recognized postsecondary credential. At the undergraduate level, this is intended to include students enrolled in vocational or occupational programs.

Differs by program (calendar system): A calendar system classification that is used by institutions that have occupational/vocational programs of varying length. These schools may enroll students at specific times depending on the program desired. For example, a school might offer a two-month program in January, March, May, September, and November; and a three-month program in January, April, and October.

Diploma: See Postsecondary award, certificate, or diploma.

Distance learning: An option for earning course credit at off-campus locations via cable television, internet, satellite classes, videotapes, correspondence courses, or other means.

Doctor's degree-research/scholarship: A Ph.D. or other doctor's degree that requires advanced work beyond the master's level, including the preparation and defense of a dissertation based on original research, or the planning and execution of an original project demonstrating substantial artistic or scholarly achievement. Some examples of this type of degree may include Ed.D., D.M.A., D.B.A., D.Sc., D.A., or D.M, and others, as designated by the awarding institution.

Doctor's degree-professional practice: A doctor's degree that is conferred upon completion of a program providing the knowledge and skills for the recognition, credential, or license required for professional practice. The degree is awarded after a period of study such that the total time to the degree, including both pre-professional and professional preparation, equals at least six full-time equivalent academic years. Some of these degrees were formerly classified as "first-professional" and may include: Chiropractic (D.C. or D.C.M.); Dentistry (D.D.S. or D.M.D.); Law (L.L.B. or J.D.); Medicine (M.D.); Optometry (O.D.); Osteopathic Medicine (D.O); Pharmacy (Pharm.D.); Podiatry (D.P.M., Pod.D., D.P.); or, Veterinary Medicine (D.V.M.), and others, as designated by the awarding institution.

All definitions related to the financial aid section appear at the end of the Definitions document.

Doctor's degree-other: A doctor's degree that does not meet the definition of a doctor's degree - research/scholarship or a doctor's degree - professional practice.

Double major: Program in which students may complete two undergraduate programs of study simultaneously.

Dual enrollment: A program through which high school students may enroll in college courses while still enrolled in high school. Students are not required to apply for admission to the college in order to participate.

Early action plan: An admission plan that allows students to apply and be notified of an admission decision well in advance of the regular notification dates. If admitted, the candidate is not committed to enroll; the student may reply to the offer under the college's regular reply policy.

Early admission: A policy under which students who have not completed high school are admitted and enroll full time in college, usually after completion of their junior year.

Early decision plan: A plan that permits students to apply and be notified of an admission decision (and financial aid offer if applicable) well in advance of the regular notification date. Applicants agree to accept an offer of admission and, if admitted, to withdraw their applications from other colleges. There are three possible decisions for early decision applicants: admitted, denied, or not admitted but forwarded for consideration with the regular applicant pool, without prejudice.

English as a Second Language (ESL): A course of study designed specifically for students whose native language is not English.

Exchange student program-domestic: Any arrangement between a student and a college that permits study for a semester or more at another college **in the United States** without extending the amount of time required for a degree. **See also Study**

External degree program: A program of study in which students earn credits toward a degree through independent study, college courses, proficiency examinations, and personal experience. External degree programs require minimal or no classroom attendance

Extracurricular activities (as admission factor): Special consideration in the admissions process given for participation in both school and nonschool-related activities of interest to the college, such as clubs, hobbies, student government, athletics, performing arts. etc.

First-time student: A student attending any institution for the first time at the level enrolled. Includes students enrolled in the fall term who attended a postsecondary institution for the first time at the same level in the prior summer term. Also includes students who entered with advanced standing (college credit earned before graduation from high school).

First-time, first-year (freshman) student: A student attending any institution for the first time at the undergraduate level. Includes students enrolled in the fall term who attended college for the first time in the prior summer term. Also includes students who entered with advanced standing (college credits earned before graduation from high school).

First-year student: A student who has completed less than the equivalent of I full year of undergraduate work; that is, less than 30 semester hours (in a 120-hour degree program) or less than 900 clock hours.

Freshman: A first-year undergraduate student.

*Freshman/new student orientation: Orientation addressing the academic, social, emotional, and intellectual issues involved in beginning college. May be a few hours or a few days in length; at some colleges, there is a fee.

Full-time student (undergraduate): A student enrolled for 12 or more semester credits, 12 or more quarter credits, or 24 or more clock hours a week each term.

Geographical residence (as admission factor): Special consideration in the admission process given to students from a particular region, state, or country of residence.

Grade-point average (academic high school GPA): The sum of grade points a student has earned in secondary school divided by the number of courses taken. The most common system of assigning numbers to grades counts four points for an A, three points for a B, two points for a C, one point for a D, and no points for an E or F. Unweighted GPA's assign the same weight to each course. Weighting gives students additional points for their grades in advanced or honors courses.

Graduate student: A student who holds a bachelor's or equivalent, and is taking courses at the post-baccalaureate level.

* Health services: Free or low cost on-campus primary and preventive health care available to students.

High school diploma or recognized equivalent: A document certifying the successful completion of a prescribed secondary school program of studies, or the attainment of satisfactory scores on the Tests of General Educational Development (GED), or another state-specified examination.

Common Data Set 2019-20

30

19 May 2020

All definitions related to the financial aid section appear at the end of the Definitions document.

Hispanic or Latino: A person of Mexican, Puerto Rican, Cuban, South or Central American, or other Spanish culture or origin, regardless of race.

Honors program: Any special program for very able students offering the opportunity for educational enrichment, independent study, acceleration, or some combination of these.

Independent study: Academic work chosen or designed by the student with the approval of the department concerned, under an instructor's supervision, and usually undertaken outside of the regular classroom structure.

In-state tuition: The tuition charged by institutions to those students who meet the state's or institution's residency requirements.

International student: See Nonresident alien.

International student group: Student groups that facilitate cultural dialogue, support a diverse campus, assist international students in acclimation and creating a social network.

Internship: Any short-term, supervised work experience usually related to a student's major field, for which the student earns academic credit. The work can be full- or part-time, on- or off-campus, paid or unpaid.

- * Learning center: Center offering assistance through tutors, workshops, computer programs, or audiovisual equipment in reading, writing, math, and skills such as taking notes, managing time, taking tests.
- * Legal services: Free or low cost legal advice for a range of issues (personal and other).

Liberal arts/career combination: Program in which a student earns undergraduate degrees in two separate fields, one in a liberal arts major and the other in a professional or specialized major, whether on campus or through cross registration.

Master's degree: An award that requires the successful completion of a program of study of generally one or two full-time equivalent academic years of work beyond the bachelor's degree. Some of these degrees, such as those in Theology (M.Div., M.H.L./Rav) that were formerly classified as "first-professional", may require more than two full-time equivalent academic years of work.

Minority affiliation (as admission factor): Special consideration in the admission process for members of designated racial/ethnic minority groups.

* Minority student center: Center with programs, activities, and/or services intended to enhance the college experience of students of color.

Model United Nations: A simulation activity focusing on conflict resolution, globalization, and diplomacy. Assuming roles as foreign ambassadors and "delegates," students conduct research, engage in debate, draft resolutions, and may participate in a national Model UN conference.

Native Hawaiian or Other Pacific Islander: A person having origins in any of the original peoples of Hawaii, Guam, Samoa, or other Pacific Islands.

Nonresident alien: A person who is not a citizen or national of the United States and who is in this country on a visa or temporary basis and does not have the right to remain indefinitely.

* On-campus day care: Licensed day care for students' children (usually age 3 and up); usually for a fee.

Open admission: Admission policy under which virtually all secondary school graduates or students with GED equivalency diplomas are admitted without regard to academic record, test scores, or other qualifications.

Other expenses (costs): Include average costs for clothing, laundry, entertainment, medical (if not a required fee), and furnishings.

Out-of-state tuition: The tuition charged by institutions to those students who do not meet the institution's or state's residency requirements.

Part-time student (undergraduate): A student enrolled for fewer than 12 credits per semester or quarter, or fewer than 24 clock hours a week each term.

* Personal counseling: One-on-one or group counseling with trained professionals for students who want to explore personal, educational, or vocational issues.

Post-baccalaureate certificate: An award that requires completion of an organized program of study requiring 18 credit hours beyond the bachelor's; designed for persons who have completed a baccalaureate degree but do not meet the requirements of academic degrees carrying the title of master.

Post-master's certificate: An award that requires completion of an organized program of study of 24 credit hours beyond the master's degree but does not meet the requirements of academic degrees at the doctoral level.

Common Data Set 2019-20

31

19 May 2020

All definitions related to the financial aid section appear at the end of the Definitions document.

Postsecondary award, certificate, or diploma: Includes the following three IPEDS definitions for postsecondary awards, certificates, and diplomas of varying durations and credit/clock hour requirements—

Less Than I Academic Year: Requires completion of an organized program of study at the postsecondary level (below the baccalaureate degree) in less than I academic year (2 semesters or 3 quarters) or in less than 900 clock hours by a student enrolled full-time.

At Least 1 But Less Than 2 Academic Years: Requires completion of an organized program of study at the postsecondary level (below the baccalaureate degree) in at least 1 but less than 2 full-time equivalent academic years, or designed for completion in at least 30 but less than 60 credit hours, or in at least 900 but less than 1,800 clock hours.

At Least 2 But Less Than 4 Academic Years: Requires completion of an organized program of study at the postsecondary level (below the baccalaureate degree) in at least 2 but less than 4 full-time equivalent academic years, or designed for completion in at least 60 but less than 120 credit hours, or in at least 1,800 but less than 3,600 clock hours.

Private institution: An educational institution controlled by a private individual(s) or by a nongovernmental agency, usually supported primarily by other than public funds, and operated by other than publicly elected or appointed officials.

Private for-profit institution: A private institution in which the individual(s) or agency in control receives compensation, other than wages, rent, or other expenses for the assumption of risk.

Private nonprofit institution: A private institution in which the individual(s) or agency in control receives no compensation, other than wages, rent, or other expenses for the assumption of risk. These include both independent nonprofit schools and those affiliated with a religious organization.

Proprietary institution: See Private for-profit institution.

Public institution: An educational institution whose programs and activities are operated by publicly elected or appointed school officials, and which is supported primarily by public funds.

Quarter calendar system: A calendar system in which the academic year consists of three sessions called quarters of about 12 weeks each. The range may be from 10 to 15 weeks. There may be an additional quarter in the summer.

Race/ethnicity: Category used to describe groups to which individuals belong, identify with, or belong in the eyes of the community. The categories do not denote scientific definitions of anthropological origins. A person may be counted in only one group.

Race/ethnicity unknown: Category used to classify students or employees whose race/ethnicity is not known and whom institutions are unable to place in one of the specified racial/ethnic categories.

Recognized Postsecondary Credential: Includes both Title IV eligible degrees, certificates, and other recognized postsecondary credentials. Any credential that is received after completion of a program that is eligible for Title IV federal student aid. Credentials that are awarded to recognize an individual's attainment of measurable technical or industry/occupational skills necessary to obtain employment or advance within an industry occupation. (Generally based on standards developed or endorsed by employers or industry associations).

Religious affiliation/commitment (as admission factor): Special consideration given in the admission process for affiliation with a certain church or faith/religion, commitment to a religious vocation, or observance of certain religious tenets/lifestyle.

- * **Religious counseling:** One-on-one or group counseling with trained professionals for students who want to explore religious problems or issues.
- * Remedial services: Instructional courses designed for students deficient in the general competencies necessary for a regular postsecondary curriculum and educational setting.

Required fees: Fixed sum charged to students for items not covered by tuition and required of such a large proportion of all students that the student who does NOT pay is the exception. Do not include application fees or optional fees such as lab fees or parking fees.

Resident alien or other eligible non-citizen: A person who is not a citizen or national of the United States and who has been admitted as a legal immigrant for the purpose of obtaining permanent resident alien status (and who holds either an alien registration card [Form I-551 or I-151], a Temporary Resident Card [Form I-688], or an Arrival-Departure Record [Form I-94] with a notation that conveys legal immigrant status, such as Section 207 Refugee, Section 208 Asylee, Conditional Entrant Parolee or Cuban-Haitian).

All definitions related to the financial aid section appear at the end of the Definitions document.

Room and board (charges)—on campus: Assume double occupancy in institutional housing and 19 meals per week (or maximum meal plan).

Secondary school record (as admission factor): Information maintained by the secondary school that may include such things as the student's high school transcript, class rank, GPA, and teacher and counselor recommendations.

Semester calendar system: A calendar system that consists of two semesters during the academic year with about 16 weeks for each semester of instruction. There may be an additional summer session.

Student-designed major: A program of study based on individual interests, designed with the assistance of an adviser.

Study abroad: Any arrangement by which a student completes part of the college program studying in another country. Can be at a campus abroad or through a cooperative agreement with some other U.S. college or an institution of another country.

* Summer session: A summer session is shorter than a regular semester and not considered part of the academic year. It is not the third term of an institution operating on a trimester system or the fourth term of an institution operating on a quarter calendar system. The institution may have 2 or more sessions occurring in the summer months. Some schools, such as vocational and beauty schools, have year-round classes with no separate summer session.

Talent/ability (as admission factor): Special consideration given to students with demonstrated talent/abilities in areas of interest to the institution (e.g., sports, the arts, languages, etc.).

Teacher certification program: Program designed to prepare students to meet the requirements for certification as teachers in elementary, middle/junior high, and secondary schools.

Transfer applicant: An individual who has fulfilled the institution's requirements to be considered for admission (including payment or waiving of the application fee, if any) and who has previously attended another college or university and earned college-level credit.

Transfer student: A student entering the institution for the first time but known to have previously attended a postsecondary institution at the same level (e.g., undergraduate). The student may transfer with or without credit.

Transportation (costs): Assume two round trips to student's hometown per year for students in institutional housing or daily travel to and from your institution for commuter students.

Trimester calendar system: An academic year consisting of 3 terms of about 15 weeks each.

Tuition: Amount of money charged to students for instructional services. Tuition may be charged per term, per course, or per

* **Tutoring:** May range from one-on-one tutoring in specific subjects to tutoring in an area such as math, reading, or writing. Most tutors are college students; at some colleges, they are specially trained and certified.

Unit: a standard of measurement representing hours of academic instruction (e.g., semester credit, quarter credit, clock hour).

Undergraduate: A student enrolled in a four- or five-year bachelor's degree program, an associate degree program, or a vocational or technical program below the baccalaureate.

- * Veteran's counseling: Helps veterans and their dependents obtain benefits for their selected program and provides certifications to the Veteran's Administration. May also provide personal counseling on the transition from the military to a civilian life.
- * Visually impaired: Any person whose sight loss is not correctable and is sufficiently severe as to adversely affect educational performance.

Volunteer work (as admission factor): Special consideration given to students for activity done on a volunteer basis (e.g., tutoring, hospital care, working with the elderly or disabled) as a service to the community or the public in general.

Wait list: List of students who meet the admission requirements but will only be offered a place in the class if space becomes available.

Weekend college: A program that allows students to take a complete course of study and attend classes only on weekends.

White: A person having origins in any of the original peoples of Europe, the Middle East, or North Africa.

* Women's center: Center with programs, academic activities, and/or services intended to promote an understanding of the evolving roles of women.

Work experience (as admission factor): Special consideration given to students who have been employed prior to application, whether for relevance to major, demonstration of employment-related skills, or as explanation of student's academic and extracurricular record.

All definitions related to the financial aid section appear at the end of the Definitions document.

All definitions related to the financial aid section appear at the end of the Definitions document.

Financial Aid Definitions

Awarded aid: The dollar amounts offered to financial aid applicants.

External scholarships and grants: Scholarships and grants received from outside (private) sources that students bring with them (e.g., Kiwanis, National Merit scholarships). The institution may process paperwork to receive the dollars, but it has no role in determining the recipient or the dollar amount awarded.

Financial aid applicant: Any applicant who submits any one of the institutionally required financial aid applications/forms, such as the FAFSA.

Indebtedness: Aggregate dollar amount borrowed through any loan program (federal, state, subsidized, unsubsidized, private, etc.; excluding parent loans) while the student was enrolled at an institution. Student loans co-signed by a parent are assumed to be the responsibility of the student and **should** be included.

Institutional scholarships and grants: Endowed scholarships, annual gifts and tuition funded grants for which the institution determines the recipient.

Financial need: As determined by your institution using the federal methodology and/or your institution's own standards.

Need-based aid: College-funded or college-administered award from institutional, state, federal, or other sources for which a student must have financial need to qualify. This includes both institutional and noninstitutional student aid (grants, jobs, and loans).

Need-based scholarship or grant aid: Scholarships and grants from institutional, state, federal, or other sources for which a student must have financial need to qualify.

Need-based self-help aid: Loans and jobs from institutional, state, federal, or other sources for which a student must demonstrate financial need to qualify.

Non-need-based scholarship or grant aid: Scholarships and grants, gifts, or merit-based aid from institutional, state, federal, or other sources (including unrestricted funds or gifts and endowment income) awarded solely on the basis of academic achievement, merit, or any other non-need-based reason. When reporting questions HI and H2, non-need-based aid that is used to meet need should be counted as need-based aid.

Note: Suggested order of precedence for counting non-need money as need-based:

Non-need institutional grants

Non-need tuition waivers

Non-need athletic awards

Non-need federal grants

Non-need state grants

Non-need outside grants

Non-need student loans

Non-need parent loans

Non-need work

Non-need-based self-help aid: Loans and jobs from institutional, state, or other sources for which a student need not demonstrate financial need to qualify.

Work study and employment: Federal and state work study aid, and any employment packaged by your institution in financial aid awards.